

Braking Devices AC-VersiBrake 36A

3.09

Features:

- DC braking with one-way rectification
- controlled by microcontroller
- suitable for all asynchronous motors
- easy mounting, also for retrofitting into existing plants
- wear-resistant and maintenance-free
- special voltages up to 575V (UL: up to 480V) with option "B"
- for snap-mounting onto 35mm top-hat-rail
- degree of protection IP 20



Braking Devices
AC-VB 230-36
AC-VB 400-36
C C LULUS LISTED

Function:

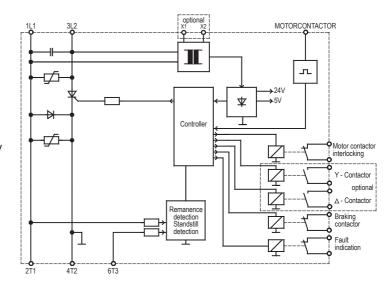
- control via motor contactor
- standstill detection
- braking current limited to rated device current
- remanence time optimization
- braking current infinitely adjustable
- potential-free output for motor contactor interlocking during braking
- potential-free output for fault signalling relay
- potential-free output for braking contactor
- temperature monitoring of power module

Options: (upon request)

- star-delta starting control (D)
- wide-voltage-range 200-575V (B) control voltage of 24VAC or 230VAC is necessary (please note in order)

Typical Applications:

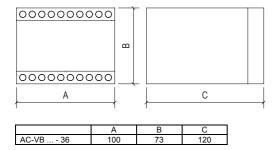
sawing machines centrifuges wood working machines textile machines conveying systems



Type designation	AC-VB 230-36 AC-VB 400-36
Mains voltage according to DIN EN 50160 (IEC 38)	AC-VB 230 220/240V ±10% 50/60Hz Option "B" AC-VB 400 380/415V ±10% 50/60Hz 200575V ± 10% 50/60Hz
Power draw of the electronics	6 VA
Recommended for rated motor currents up to	17A
Rated device current	36A
c.d.f. at max. braking current	5%
I²t-Value Power semiconductor	1050A ² s
Braking voltage	0 130VDC at 220/240V 0 220VDC at 380/415V
max. Braking time	15sec. (other times upon request)
Contact rating of output relay	6A/250VAC; 6A/30VDC
Delay time for reduction of residual e.m.f.	self-optimizing (100 2500ms)
max. Cross-sectional area	2x 2,5mm per terminal
Ambient / Storage temperature	0°C 45°C / -25°C 75°C
Weight / kg	1
Order number 230V	21900.23036
Order number 400V	21900.40036
Order number 230V - UL	29800.23036
Order number 400V - UL	29800.40036

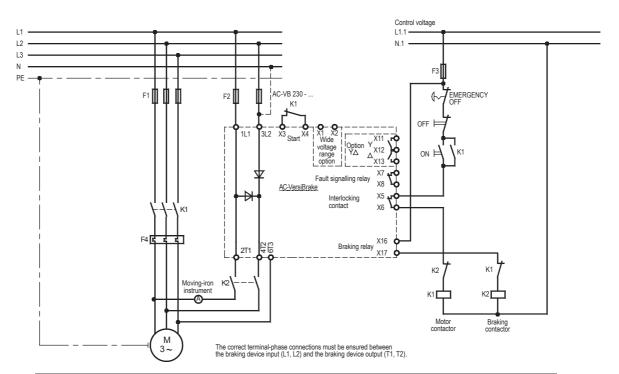
Please observe supplementary sheet with dimensioning rules.

Dimensions:



All dimensions in mm.

Connection Diagrams:



The limit values for emitted interference according to the applicable device standards do not rule out the possibility that receivers and susceptible electronic devices within a radius of 10m are subjected to interference. If such interference, which is definitely attributable to the operation of the braking devices "AC-VB", occurs, the emitted interference can be reduced by taking appropriate measures. Such measures are, e.g.:

To connect reactors (3mH) or a suitable mains filter in series before the braking device, or to connect X-capacitors (0.15µF) in parallel to the

supply voltage terminals